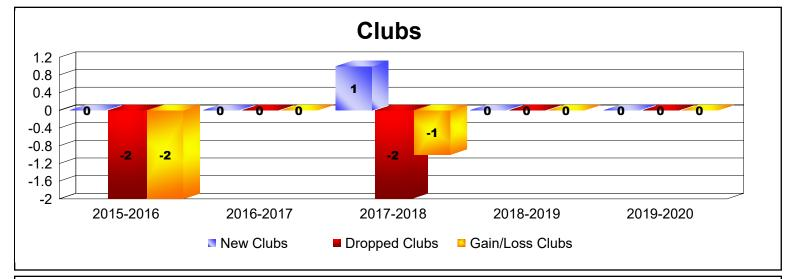
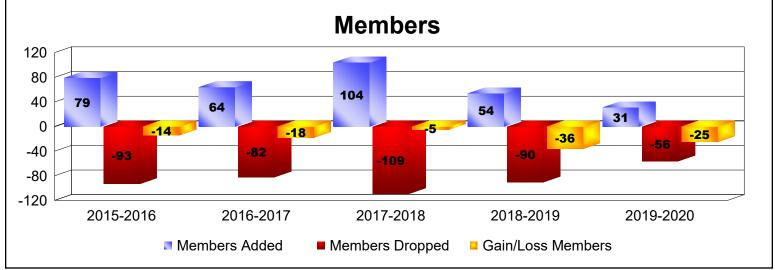
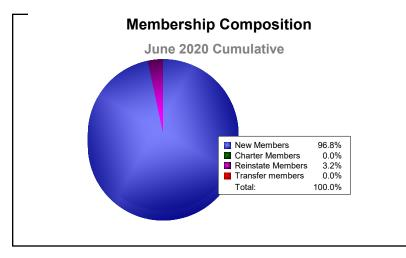
District 38 I

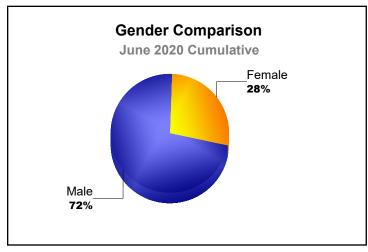
As of June 2020 Cumulative

Year	New Clubs	Dropped Clubs	Gain/ Loss Clubs	New Members	Charter Members	Reinstate Members	Transfer Members	Total Member Added	Total Members Dropped	Gain/ Loss Members
2015-2016	0	-2	-2	73	0	1	5	79	-93	-14
2016-2017	0	0	0	60	0	1	3	64	-82	-18
2017-2018	1	-2	-1	78	21	0	5	104	-109	-5
2018-2019	0	0	0	51	2	0	1	54	-90	-36
2019-2020	0	0	0	30	0	1	0	31	-56	-25
Average	0	-1	-1	58	5	1	3	66	-86	-20









MBR0065 Page 1 of 1 7/7/2020 3:47:33AM